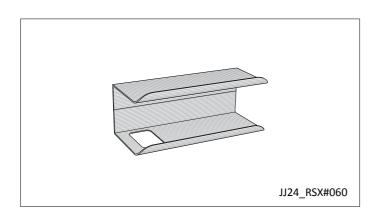
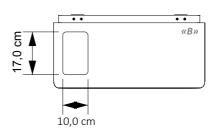


JJ24\_RDX#060 Towel rail - Rectangular Right-hand





JJ24\_RSX#060 Towel rail - Rectangular Left-hand

## JJ electric 24V, L.60 cm

JJ is available in all the colours of the Tubes colour chart, with the exception of glossy and wrinkled RAL.

					MATT finishes only*	
Model	Description	Н	L	Output	Price	Price
Model	Description	(cm)	(cm)	Output	Category	Category
					C1/C2 (€)	Cat. C3 (€)
JJ24#060916P	JJ electric 24V, without Towel Rail, L.60 cm					
JJ24#0005101 JJ24 RSX#060916P	JJ electric 24V, hole for Rectangular LH Towel Rail, L.60 cm					
JJ24 RDX#060916P	JJ electric 24V, hole for Rectangular RH Towel Rail, L.60 cm	22,0	60,0	120 w		
JJ24_CC#060916P	JJ electric 24V, hole for Centred Towel Rail, L.60 cm					

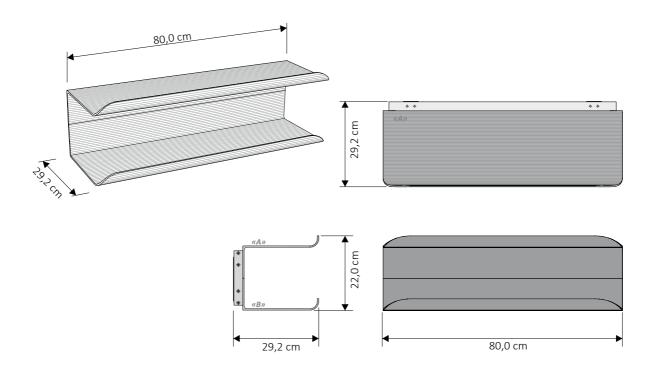
<sup>\*</sup> For RAL colours not included in the chart, MATT only, the additional charge will be 35% on the price of category C1/C2 - request feasibility in advance.

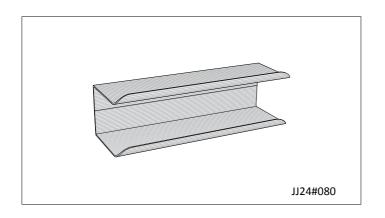
# Transformer KIT\*\* Required component

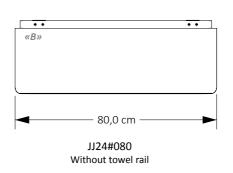
Model	Description	Price (€)
KIT_TSE2#01	Recessed transformer kit without set-up for switch 1X150W (dimensions 28 7x15 4x7 0 cm)	

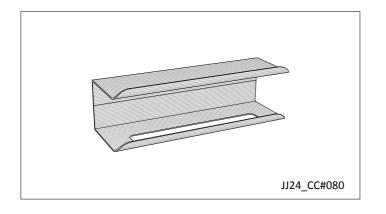
<sup>\*\*</sup> The Kit includes the recessed box and the transformer.

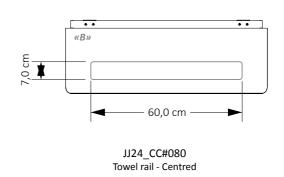
## **ELECTRICAL MANAGEMENT**

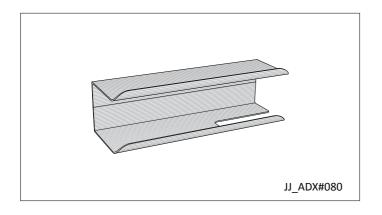


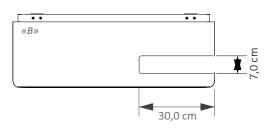




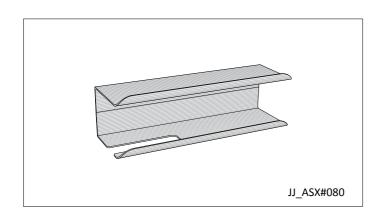


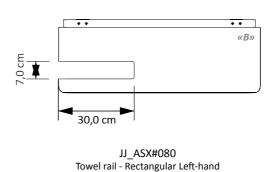






JJ\_ADX#080
Towel rail - Rectangular Right-hand





## JJ electric 24V, L.80 cm

JJ is available in all the colours of the Tubes colour chart, with the exception of glossy and wrinkled RAL.

Model	Description	<b>H</b> (cm)	L (cm)	Output	MATT finishe Price Category C1/C2 (€)	Price Category Cat. C3 (€)
				1		
JJ24#080916P JJ24_CC#080916P JJ24_ASX#080916P JJ24_ADX#080916P	JJ electric 24V, without Towel Rail, L.80 cm JJ electric 24V, hole for Centred Towel Rail, L.80 cm JJ electric 24V, hole for Rectangular LH Towel Rail, L.80 cm JJ electric 24V, hole for Rectangular RH Towel Rail, L.80 cm	22,0	80,0	150 w		

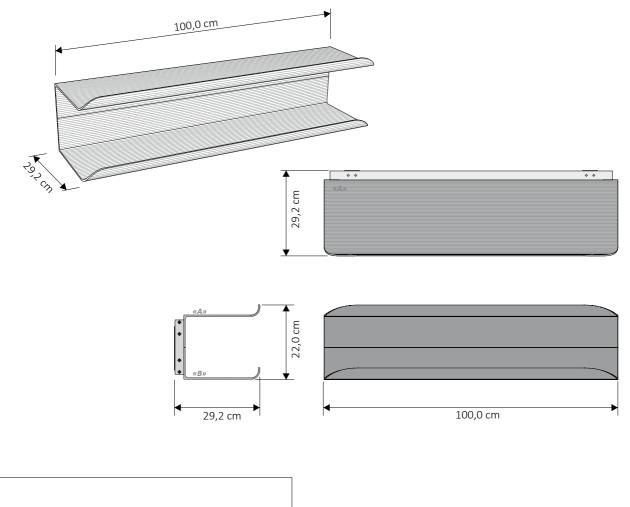
<sup>\*</sup> For RAL colours not included in the chart, MATT only, the additional charge will be 35% on the price of category C1/C2 - request feasibility in advance.

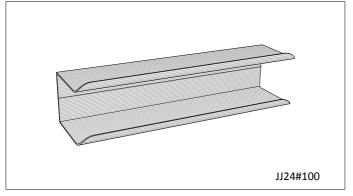
# Transformer KIT\*\* Required component


Model	Description	Price (€)
KIT_TSF2#01	Recessed transformer kit without set-up for switch 1X150W (dimensions 28.7x15.4x7.0 cm)	

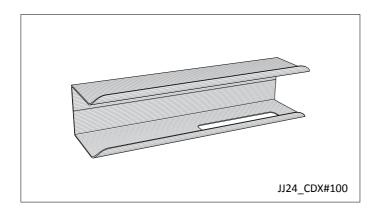
<sup>\*\*</sup> The Kit includes the recessed box and the transformer.

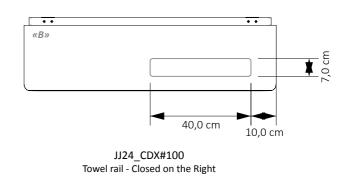
## **ELECTRICAL MANAGEMENT**

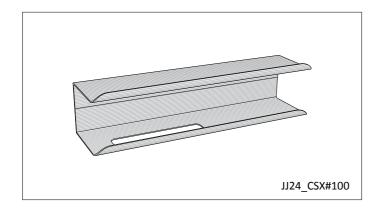


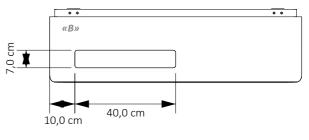




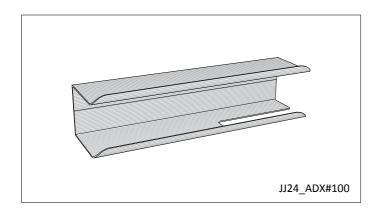


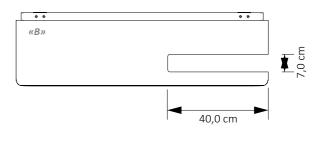




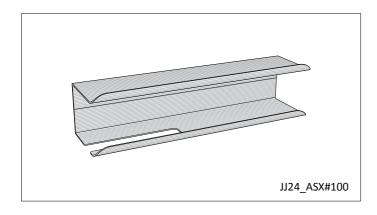


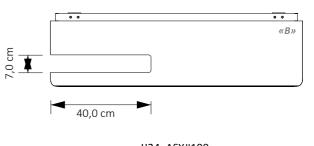
JJ24\_CSX#100 Towel rail - Closed on the Left





JJ24\_ADX#100 Towel rail - Open on the Right





JJ24\_ASX#100 Towel rail - Open on the Left

## JJ electric 24V, L.100 cm

JJ is available in all the colours of the Tubes colour chart, with the exception of glossy and wrinkled RAL.

				l		MATT finishes only*	
Model	Description		н	L	Output	Price	Price
Model	Description		(cm)	(cm)	Output	Category	Category
						C1/C2 (€)	Cat. C3 (€)
JJ24#100	JJ electric 24V, without Towel Rail, L.100 cm						
JJ24_CDX#100	JJ electric 24V, hole for Towel Rail Closed on the Right, L.100 cm						
JJ24_CSX#100	JJ electric 24V, hole for Towel Rail Closed on the Left, L.100 cm		22,0	100,0	240 w		
JJ24_ADX#100	JJ electric 24V, hole for Towel Rail Open on the Right, L.100 cm						
_JJ24_ASX#100	JJ electric 24V, hole for Towel Rail Open on the Left, L.100 cm	<b>F</b>					

<sup>\*</sup> For RAL colours not included in the chart, MATT only, the additional charge will be 35% on the price of category C1/C2 - request feasibility in advance.

# Transformer KIT\*\* Required component

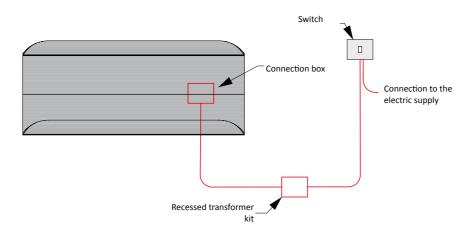
Model	Description	Price (€)
KIT_TSF3#01	Recessed transformer kit without set-up for switch 2X150W (dimensions 39.7x15.4x7.0 cm)	

<sup>\*\*</sup> The Kit includes the recessed box and the transformer.

### **ELECTRICAL MANAGEMENT**

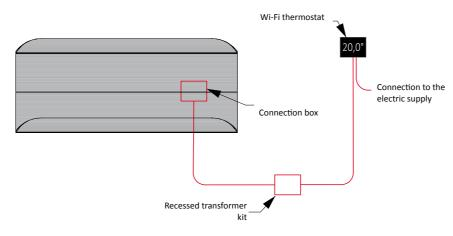
### **CONNECTION AND CONTROL MODE**

#### **DIRECT connection**



DIRECT connection to the electric supply and/or to the system.

#### Connection to the Wi-Fi Thermostat (New)

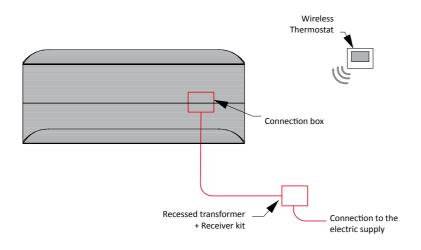


#### Connection to the Wi-Fi thermostat.

Using the Wi-Fi connection, the radiator can be managed manually on the display or remotely via the Vimar View App and/or voice assistants (Google Home, Amazon Alexa, IFTTT services).

The thermostat is supplied as an accessory upon request.

### Connection to the Wireless Thermostat (ZRF007)



### Connection via Wireless Thermostat

Using the connection of a radio receiver located inside the connection box to the electric supply, the radiator can be managed manually on the thermostat display.

The thermostat is supplied as an accessory upon request.

### CAUTION:

MAX distance between Transformer kit and radiator 10 m with cable cross-section of 1.5 mm; if the distance increases, the cable cross-section must be increased in proportion.

The cable is NOT supplied.

## **ELECTRICAL MANAGEMENT**